

CITY OF SAINT PAUL

2022 STREET INFRASTRUCTURE AND DEBT BUDGET

Wednesday, November 10, 2021



Agenda

- I. Public Works
 - 2021 Project Highlights
 - 5-Year Capital Plan (2022 2026) for Council Approval
 - Project Priority with Funding Needs
 - Funding Sources Being Pursued
- II. Office of Financial Services
 - Debt Management
 - Debt Outstanding
 - Debt Model
 - Ongoing Debt Levy Need

Sidewalk Reconstruction and Infill Project with ADA Improvements

Area bounded by: Maryland/Case/Duluth/Earl



Sidewalk Reconstruction and Infill Project

Area bounded by: Maryland/Case/Duluth/Earl



Sidewalk Reconstruction and Infill Project with ADA Improvements

Phalen Lake Elementary Sidewalk/ADA Improvements




Downtown Pavement and Sidewalk Improvements

5th Street between Wabasha and Cedar



Downtown Pavement and Sidewalk Improvements

5th Street between Wabasha and Cedar




Downtown Pavement and Sidewalk Improvements

5th Street between Minnesota and Robert



Downtown Pavement and Sidewalk Improvements

> 6th Street between Cedar and Wabasha



Downtown Pavement Sidewalk and Bicycle Improvements

10th Street @ Dorothy Day PI




Street and Pedestrian Safety Improvements

St. Paul Avenue @ Davern



Street and Pedestrian Safety Improvements

St. Paul Avenue @ Davern



Street and Bicycle Safety Improvements

St. Paul Avenue @ W. 7th Street



Pedestrian and Bicycle Improvements

Pelham @ MRB



Public Works 5-Year Capital Plan



SAINT PAUL

2022 FIVE YEAR CAPITAL PLAN

DRAFT 11/04/21

This document shows projects approved for 2022 and planned for 2023 to 2026. The 5-year Plan is proposed by the Department of Public Works and reviewed and adopted annual by the GU 20cmunk. All information provided for 2023 to 2026 is preliminary and subject to change.

2022		2023		2024		2025		2026	
SAINT PAUL STREETS	\$15,000,000	SAINT PAUL STREETS	\$15,500,000	SAINT PAUL STREETS	\$12,500,000	SAINT PAUL STREETS	\$12,605,000	SAINT PAUL STREETS	\$12,600,00
Edgcumbe Rd - St. Paul to Fairview Wheelock Pkwy - Edgerton to Arcade Curtice Roadway & Drainage Improvements Crocus Hill Alley Improvement	6,650,000 6,750,000 1,000,000 600,000	Minnesota St - Kellogg to 6th Phase I Summit Ave - Victoria to Lexington	8,860,000 6,640,000	Minnesota St - 6th to 11th Phase II	12,500,000	Wheelock/Grotto Residential Phase I Pleasant - Victoria to St. Clair	8,325,000 4,280,000	Wheelock/Grotto Residential Phase II	12,600,00
MUNICIPAL STATE AID	\$13,585,948	MUNICIPAL STATE AID	\$11,899,758	MUNICIPAL STATE AID	\$14,155,000	MUNICIPAL STATE AID	\$10,599,859	MUNICIPAL STATE AID	\$13,855,00
Wabasha - Kellogg to 6th Prior Ave - SL. Anthony to University Battle Creek Rd-Park Ridge to Lower Alton Robert - Kellogi to 11th (Design) Westside Intersection Control Enhancements Pierce Buder@Minnehaha Int: Improvements Lexington - Shepard to W7th (County) White Beer, Lany, North SL: Paul Road (County) 194/35E ADA Improvements (MnDOT)	3,490,000 4,500,000 900,000 530,948 200,000 2,500,000 250,000 250,000	Annapolis - Smith to Robert Ph 1 CCB - Kellogg Blvd from Jackson to St. Peter Robert - Kellogg to 11th (Design) Grand - Snelling to Fairview (Design) Westside Intersection Control Enhancements Dale St Signal Enhancement & Mod (Design) Shepard Road Bridge near Otto Larpenteur - Dale to Farrington Sidewalks Larpenteur - Dale to Farrington Sidewalks B Line BRT Improvements THS M&O - Arcade to 120 (MnDOT) Snelling - Montreal to Ford Pixwy (MnDOT)	2,000,000 2,500,000 1,000,000 324,758 500,000 500,000 240,000 250,000 1,470,000 400,000	Annapolis - Robert to Kansas Ph II Grand & Snelling to Fairview Grand & Fairview Sgnal CCE - Kellogg from St. Peter to W7th (Design) Jackson St - Rose to Arlington (County) TH5-Mounds to 61 & 61-5 to Roselawn (MnDOT)	2,000,000 6,690,000 300,000 900,000 2,000,000	Robert-Kellogg to 11th (MnDOT turnback) CCB - Kellogg from 5t. Peter to W7th Dale St. Signal Enhancement & Modernization 3rd & Maria Traffic Signal Cretin & St. Clair Traffic Signal Selby & Fainview Traffic Signal Victoria & Minnehaha Signal & Interconnect Jackson St Penn to Acker (County) Dale St. north of Front (County) John Ireland Bridge over 94 (MnDOT) Snelling - St. Clair to Grand (MnDOT)	2,250,000 3,158,091 794,268 450,000 337,500 540,000 500,000 100,000 400,000	Earl Street - Hudson to Ross Earl & Gth Signal and Interconnect 194/Marion Bridge (MnDOT) Robert M&O - Fillmore to Annapolis (MnDOT) 35 E Bridge over Shepard Signals (MnDOT)	9,080,0 560,0 350,0 2,000,0 300,0
Programs: SPS Traffic Signals on Arterials Signalized Intersection Safety Improve RR Crossing Safety Improvements MSA Contingency	765,000 300,000 125,000 40,000 300,000	Programs: SPS Traffic Signals on Arterials Signalized Intersection Safety Improve RR Crossing Safety Improvements MSA Contingency	1,215,000 750,000 125,000 40,000 300,000	Programs: SPS Traffic Signals on Arterials Signalized Intersection Safety Improve RR Crossing Safety Improvements MSA Contingency	1,765,000 1,300,000 125,000 40,000 300,000	Programs: SPS Traffic Signals on Arterials Signalized Intersection Safety Improve RR Crossing Safety Improvements MSA Contingency Lighting Improvements	1,565,000 100,000 125,000 40,000 300,000 500,000	SPS Traffic Signals on Arterials Signalized Intersection Safety Improve RR Crossing Safety Improvements MSA Contingency Lighting Improvements	1,565,00 100,00 125,00 40,00 300,00 500,00
						Ramsey Co Traffic Signals Annual Program	500,000	Ramsey Co Traffic Signals Annual Program	500,00
MILL & OVERLAYS Mississippi River Bivd - Randolph to TH5 Wheelock - Arcade to Johnson Rivey Summit - Snelling to Lexington MII & Overlay pojects can be funded under the SYS maram using Street Reconstruction Bonds.		MILL & OVERLAYS Concordia Ave - Snelling to Marion St. Anthony Ave - Snelling to Marion		Potential Mill Vandalia Comme Front - Rice to W Minnehaha - Lexi Capital Area East Shore Drive Ruth - Burns to Si St. Clarr - Cliff to S Cliff - Smith to St.	cial Area stern ngton to Fairview Wheelock to Lar illwater Ictoria	Arlington - Jackson to Edgerton	Burr - Tedesco Burlington Rd Randolph - Cle Victoria - Sumr 6th - Earl to An	- Lower Afton to McKnight sveland to MRB mit to Concordia cade ngton to Western	
SIDEWALKS	\$1,485,000	SIDEWALKS	\$1,485,000	SIDEWALKS	\$1,485,000	SIDEWALKS	\$1,485,000	SIDEWALKS	\$1,485,00
Sidewalk Reconstruction Program(Gen Fund) Includes Edgerton - Maryland to Arlington \$120,500 Includes Upper Afton-Burns to White Bear \$240,000	1,485,000		1,485,000		1,485,000	Sidewalk Reconstruction Program(Gen Fund)		Sidewalk Reconstruction Program(Gen Fund)	1,485,0
Local Street, Alley, Sewer and Lighting* *funded by assessments	150,000	Local Street, Alley, Sewer and Lighting* *funded by assessments	150,000	Local Street, Alley, Sewer and Lighting* *funded by assessments	150,000	Local Street, Alley, Sewer and Lighting* *funded by assessments	150,000	Local Street, Alley, Sewer and Lighting* *funded by assessments	150,0



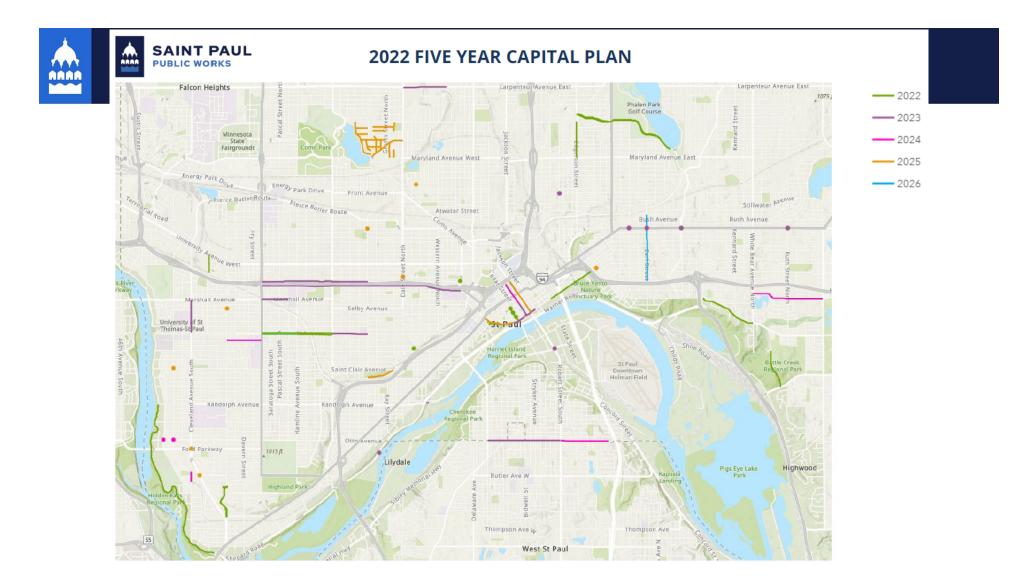
SAINT PAUL

2022 FIVE YEAR CAPITAL PLAN

DRAFT 11/04/21

This document shows projects approved for 2022 and planned for 2023 to 2026. The 5-year Plan is proposed by the Department of Public Works and reviewed and adopted annuality by the GUY Council. All Information provided for 2023 to 2026 is preliminary and subject to change.

2022		2023		2024		2025		2026	
CAPITAL IMPROVEMENTS BONDS	\$1,749,405	CAPITAL IMPROVEMENT BONDS	\$1,200,000	CAPITAL IMPROVEMENT BONDS	\$1,865,000	CAPITAL IMPROVEMENT BONDS	\$3,175,760	CAPITAL IMPROVEMENTS BONDS	\$635,000
SRTS - Bruce Vento Elementary	549,405	Gold Line BRT	600,000	Burns/Suburban Sidewalk Infill Project	630,000	SRTS - Crossroads Elementary	465,760		
Gold Line BRT	600,000			Highland Bridge Offsite Improvements	600,000	Highland Bridge Offsite Improvements	2,075,000		
Programs:	600,000	Programs:	600,000	Programs:	635,000	Programs:	635,000	Programs:	635,000
Bike, Ped & Traffic Safety Improvements	225,000	Bike, Ped & Traffic Safety Improvements	225,000	Bike, Ped & Traffic Safety Improvements	250,000	Bike, Ped & Traffic Safety Improvements	250,000	Bike, Ped & Traffic Safety Improvements	250,000
Signalized Intersection Safety Improve	115,000	Signalized Intersection Safety Improve	115,000	Signalized Intersection Safety Improve	125,000	Signalized Intersection Safety Improve	125,000	Signalized Intersection Safety Improve	125,000
RR Crossing Safety Improvements	10,000	RR Crossing Safety Improvements	10,000	RR Crossing Safety Improvements	10,000	RR Crossing Safety Improvements	10,000	RR Crossing Safety Improvements	10,000
Stairway Repair & Replacement Program	250,000	Stairway Repair & Replacement Program	250,000	Stairway Repair & Replacement Program	250,000	Stairway Repair & Replacement Program	250,000	Stairway Repair & Replacement Program	250,000
Bicycle Facility Improvements (Gen Fund)	172,599	Bicycle Facility Improvements (Gen Fund)	172,599	Bicycle Facility Improvements (Gen Fund)	172,599	Bicycle Facility Improvements (Gen Fund)	172,599	Bicycle Facility Improvements (Gen Fund)	172,599
COUNTY FUNDING (on City projects)		COUNTY FUNDING (on City Projects)		COUNTY FUNDING (on City Projects)		COUNTY FUNDING (on City Projects)		COUNTY FUNDING (on City Projects)	
Pierce Butler@Minnehaha Int Improvements	835,000	Sidewalk Projects				Dale St Signal Enhancement & Modernization		Earl @ Maryland Signal	
Marion at Ravoux - Ped Improvements*	250,000	Larpenteur - Dale to Farrington	500,000						
Sidewalk Projects		Larpenteur - Hamline to Victoria	240,000						
Edgerton - Maryland to Arlington	120,500	Marshall - Snelling to Albert	200,000						
Upper Afton - Burns to White Bear	240,000	Cleveland - Summit to Marshall	152,500						
*City cost share funded out of Bike, Ped & Traffic Safety Progra	um.								
COUNTY PROJECTS (with City cost share)		COUNTY PROJECTS (with City cost share)		COUNTY PROJECTS (with City cost share)		COUNTY PROJECTS (with City cost share)		COUNTY PROJECTS (with City cost share)	
Lexington - Shepard to W7th		Rice St - Maryland to Wheelock*		Jackson St - Rose to Arlington		Jackson St - Penn to Acker			
Rice St - Maryland to Wheelock ROW*		*City cost share funded by 2017 Rice St Streetscape.				Rice St - Wheelock to Co Rd B*			
Rice St - Pennsylvania to Maryland *						*City cost share funded by 2017 Rice St Streetscape.			
*City cost share funded by 2017 Rice St Streetscape.						Dale St. north of Front (County)			
White Bear, Larp, North St. Paul Road									
MnDOT PROJECTS (with City cost share)		MnDOT PROJECTS (with City cost share)		MnDOT PROJECTS (with City cost share)		MnDOT PROJECTS (with City cost share)		MnDOT PROJECTS (with City cost share)	
194/35E ADA Improvements		TH5 M&O - Arcade to 120		TH5-Mounds to 61 & 61-5 to Roselawn		John Ireland Bridge over 94		194/Marion Bridge	
						Snelling - St. Clair to Grand		Robert M&O - Fillmore to Annapolis	
		Snelling - Montreal to Ford Pkwy						35 E Bridge over Shepard	
FEDERAL FUNDING	\$8,915,609	FEDERAL FUNDING	\$8,800,128	FEDERAL FUNDING	\$8,000,000	FEDERAL FUNDING	\$15,220,800	FEDERAL FUNDING	
Randolph Bridge @ Xcel	1,915,609	Bruce Vento Elementary - SRTS	842,528	Burns/Suburban Sidewalk Infill Project	1,000,000	Robert -Kellogg to 11th (MnDOT turnback)	7,000,000		
EB Kellogg Bridge @ RiverCentre*	7,000,000	Westside Intersection Control Enhance	1,065,600	Kellogg/3rd St Bridge	7,000,000	CCB - Kellogg from St. Peter to W7th	5,500,000		
*Budgeted in 2021.		CCB Kellogg from Jackson to St. Peter	5,312,000	*Budgeted in 2018.		Dale St Signal Enhancement & Modernization	2,000,800		
		Shepard Road Bridge near Otto	500,000			SRTS - Crossroads Elementary	720,000		
		Minnehaha Traffic Signals (HSIP)	1,080,000						
SEWER UTILITY	\$11,300,000	SEWER UTILITY	\$11,300,000	SEWER UTILITY	\$11,300,000	SEWER UTILITY	\$11,300,000	SEWER UTILITY	\$11,300,000
Sewer Rehab	2,800,000	Sewer Rehab	2,800,000	Sewer Rehab	2,800,000	Sewer Rehab	2,800,000	Sewer Rehab	2,800,000
Sewer Repairs (City, County, State Projects)	3,200,000	Sewer Repairs (City, County, State Projects)	2,500,000	Sewer Repairs (City, County, State Projects)	2,800,000	Sewer Repairs (City, County, State Projects)	2,800,000	Sewer Repairs (City, County, State Projects)	2,800,000
Citywide Sewer Repairs	500,000	Citywide Sewer Repairs	500,000	Citywide Sewer Repairs	1,000,000	Citywide Sewer Repairs	1,000,000	Citywide Sewer Repairs	1,000,000
Lift Station Renovations	1,500,000	Lift Station Renovations	1,500,000	Lift Station Renovations	1,500,000	Lift Station Renovations	1,500,000	Lift Station Renovations	1,500,000
Tunnel Rehab - Phase 3 Kittsondale	2,000,000	Tunnel Rehab	2,000,000	Tunnel Rehab	2,000,000	Tunnel Rehab	2,000,000	Tunnel Rehab	2,000,000
Storm Outfall Repairs	1,000,000	Storm Outfall Repairs	500,000	Storm Outfall Repairs	700,000	Storm Outfall Repairs	700,000	Storm Outfall Repairs	700,000
Water Quality Improvements	300,000	Water Quality Improvements	1,500,000	Water Quality Improvements	500,000	Water Quality Improvements	500,000	Water Quality Improvements	500,000
Flood Wall - Kellogg Corridor*	4,000,000								
*Reimbursed by State and/or Federal funds									



2022

SAINT PAUL STREETS	\$15,000,000
Edgcumbe Rd - St. Paul to Fairview	6,650,000
Wheelock Pkwy - Edgerton to Arcade	6,750,000
Curtice Roadway & Drainage Improvements	1.000.000
Crocus Hill Alley Improvement	600.000
	000,000
MUNICIPAL STATE AID	\$13,585,948
Wabasha - Kellogg to 6th	3,490,000
Prior Ave - St. Anthony to University	4,500,000
Battle Creek Rd-Park Ridge to Lower Afton	900,000
Robert - Kellogg to 11th (Design)	200,000
Westside Intersection Control Enhancements	530,948
Pierce Butler@Minnehaha Int Improvements	200,000
Lexington - Shepard to W7th (County)	2,500,000
White Bear, Larp, North St. Paul Road (County)	250,000
194/35E ADA Improvements (MnDOT)	250,000
Programs: SPS Traffic Signals on Arterials	765,000
Signalized Intersection Safety Improve RR Crossing Safety Improvements MSA Contingency	40,000
Signalized Intersection Safety Improve RR Crossing Safety Improvements	125,000
Signalized Intersection Safety Improve RR Crossing Safety Improvements MSA Contingency	125,000 40,000
Signalized Intersection Safety Improve RR Crossing Safety Improvements MSA Contingency MILL & OVERLAYS	125,000 40,000
Signalized Intersection Safety Improve RR Crossing Safety Improvements MSA Contingency MILL & OVERLAYS Mississippi River Bivd - Randolph to TH5	125,000 40,000
Signalized Intersection Safety Improve RR Crossing Safety Improvements MSA Contingency MILL & OVERLAYS Mississippi River Bivd - Randolph to TH5 Wheelock - Arcade to Johnson Pikwy Summit - Snelling to Lexington MIII & Overlay projects can be funded under the SP5 Program using Street Reconstruction Bonds.	125,000 40,000 300,000
Signalized Intersection Safety Improve RR Crossing Safety Improvements MSA Contingency MILL & OVERLAYS Mississippi River Blvd - Randolph to TH5 Wheelock - Arcade to Johnson Pkwy Summit - Snelling to Lexington MII & Owrlsy projects can be funded under the 595 Program using Street Reconstruction Bonds. SIDEWALKS	125,000 40,000 300,000 \$1,485,000
Signalized Intersection Safety Improve RR Crossing Safety Improvements MSA Contingency MILL & OVERLAYS Mississippi River Bivd - Randolph to THS Wheelock - Arcade to Johnson Piowy Summit - Snelling to Lexington MII & Overlay projects can be funded under the SP5 Program using Street Reconstruction Bonds.	125,000 40,000 300,000

* Includes Upper Afton-Burns to White Bear \$240,000

150,000

Local Street, Alley, Sewer and Lighting*

*funded by assessments

2022 CAPITAL IMPROVEMENTS BONDS \$1,749,405 SRTS - Bruce Vento Elementary Gold Line BRT Programs: Bike, Ped & Traffic Safety Improvements Signalized Intersection Safety Improve RR Crossing Safety Improvements Stairway Repair & Replacement Program Bicycle Facility Improvements (Gen Fund) COUNTY FUNDING (on City projects) Pierce Butler@Minnehaha Int Improvements

549,405

600,000

600,000

225,000

115,000

10,000 250,000

172,599

835,000 Marion at Ravoux - Ped Improvements* 250,000 Sidewalk Projects Edgerton - Maryland to Arlington 120,500 Upper Afton - Burns to White Bear 240,000 *City cost share funded out of Bike, Ped & Traffic Safety Program.

COUNTY PROJECTS (with City cost share) Lexington - Shepard to W7th

Rice St - Maryland to Wheelock ROW* Rice St - Pennsylvania to Maryland * *City cost share funded by 2017 Rice St Streetscape.

White Bear, Larp, North St. Paul Road

MnDOT PROJECTS (with City cost share) 194/35E ADA Improvements

FEDERAL FUNDING \$8,915,609 Randolph Bridge @ Xcel 1,915,609 EB Kellogg Bridge @ RiverCentre* 7,000,000 *Budgeted in 2021.

SEWER UTILITY	\$11,300,000
Sewer Rehab	2,800,000
Sewer Repairs (City, County, State Projects)	3,200,00
Citywide Sewer Repairs	500,00
Lift Station Renovations	1,500,00
Tunnel Rehab - Phase 3 Kittsondale	2,000,00
Storm Outfall Repairs	1,000,00
Water Quality Improvements	300,00
Flood Wall - Kellogg Corridor*	4,000,00
*Reimbursed by State and/or Federal funds	

19



2022 Street Reconstruction Bonds*

Project	Amount
Edgcumbe Road – St. Paul to Fairview	\$6,650,000
Wheelock Parkway – Edgerton to Arcade	\$6,750,000
Curtice Roadway and Drainage project	\$1,000,000
Crocus Hill Alley Improvements	\$600,000
Total	\$15,000,000

*The 2022 Street Reconstruction Plan (the "SRP") will be passed with the Adopted Budget on December 8, 2021.



Public Works Top 10 Priority Projects

Project Description

Funding Need

•	EB Kellogg Boulevard Bridge @ RiverCentre Ramp	(\$26M)
•	Randolph Avenue Bridge near Shepard Road	(\$9.1M)
•	Complete Street Strategy	(\$35M annually)
	Complete Residential Street Vitality Paving (RSVP) Program	-
	Begin a Residential Mill & Overlay Program	
	Expand the Arterial/Collector Mill & Overlay Program	
•	Wabasha Street Reconstruction & Capital City Bikeway	(\$2.5M)
•	Sidewalk Reconstruction & Infill Citywide	(\$4M annually)
•	Green Alleys Initiative – Stormwater, Drainage & Paving Improvements	(\$5M annually)
•	Minnesota Street Reconstruction (Kellogg to 11 th)	(\$20M)
•	Earl Street Reconstruction (Old Hudson to Ross)	(\$15M)
•	Grand Avenue and Wall Reconstruction (Dale to 35E Ramp)	(\$10M)
•	Lowertown Flood Wall System	(\$10M)



Potential Funding Sources

- Federal Infrastructure Bill (Pending)
- Congressional Earmarks
- State Legislative Bond Funding
- America Rescue Plan (ARP) Funds
- Increase Local Bonding (Debt Levy)



Building Back Better Framework

- Infrastructure Investments and Jobs Act (IIJA)
 - \$1.2 trillion Infrastructure Investments and Jobs Act (IIJA)
 - Passed by the U.S. Senate on August 10, 2021
 - Passed by the U.S. House on November 5, 2021
 - significant investment in roads, bridges, water, broadband, energy, resilience, etc.
- Build Back Better Act
 - \$1.75 trillion investment in social and education programs
 - invests heavily in childcare, preschool education for 3 and 4-year-olds, paid parental leave, and elder care
 - Awaiting congressional review with pre-Thanksgiving goal for completion
 - Total combined investment of nearly \$3 trillion



Infrastructure Investments and Jobs Act (IIJA)

Investment Sectors	Amount	
Transportation	\$284 billion	
Water	\$55 billion	
Broadband	\$65 billion	
Energy & Power	\$73 billion	
Environmental remediation	\$21 billion	
Western water infrastructure	\$8.3 billion	
Resiliency	\$46 billion	
Total	\$552 billion	

Source: The White House, <u>www.whitehouse.gov</u>

Transportation	Amount
Roads and Bridges	\$110 billion
Transit	\$39 billion
Rail	\$66 billion
Safety	\$11 billion
Airports	\$25 billion
Ports & Waterways	\$17 billion
Electric Vehicle Chargers	\$7.5 billion
Electric Buses	\$7.5 billion
Reconnecting Communities	\$1 billion
Total	\$284 billion



ARP Capital Eligibility

- \$166 million America Rescue Plan (ARP) Funds
- General infrastructure projects are <u>not</u> eligible in the ARP categories of responding to the public health emergency or its negative economic impacts, <u>unless</u> responding to a specific pandemic public health need or specific negative economic impact
- Infrastructure <u>is</u> eligible within the category of provision of government services
 - Interim Final Rule allows spending on infrastructure such as "maintenance or paygo funded building of infrastructure, including roads" in this category
 - Provision of Government Services available budget is capped at the amount of the City's COVID revenue loss (\$40M for 2020)
- Infrastructure spending is eligible to make necessary investments in water, sewer, and broadband infrastructure

DEBT MANAGEMENT



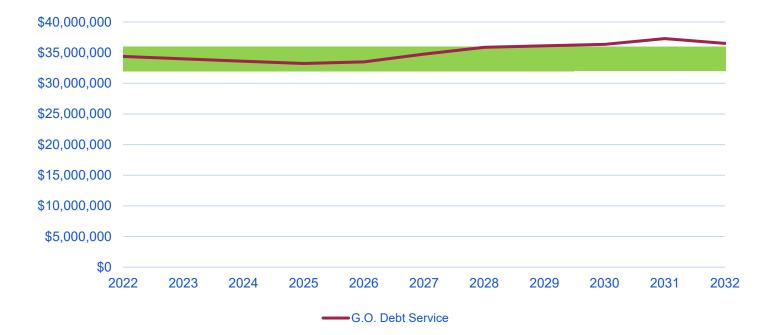
Outstanding Debt Portfolio (as of 5/12/2021)

General Obligation Bonds

General Obligation Tax Levy	\$169,850,000
General Obligation Levy (Library)	10,000,000
General Obligation Special Assessment	74,770,000
General Obligation Tax Increment	19,645,000
General Obligation Utility Revenue	0
Subtotal	\$274,265,000
Revenue Bonds	
Lease Appropriation	\$ 456,312
Recycling and Trash Fees	2,795,000
Water Revenue	29,060,000
Sewer Revenue	88,680,000
Sales Tax	92,505,000
Subtotal	\$213,496,312
Total	\$487,761,312



Annual G.O. Debt Service





Debt Model

Spending	2022	2023	2024	2025	2026
Fund 300 Principal	24,490,000	23,739,000	22,189,000	20,498,000	19,287,000
Fund 300 Interest	8,651,330	7,602,439	6,572,759	5,674,367	4,874,163
Fund 300 Total Existing Debt Service	33,141,330	31,341,439	28,761,759	26,172,367	24,161,163
Future Debt Service on Planned issuance	644,722	3,218,654	5,604,100	8,168,361	9,619,562
Authorized, Unissued Future Debt Service	300,470	300,470	300,470	300,470	300,470
Total Debt Service (Existing + Future)	34,086,522	34,860,563	34,666,329	34,641,198	34,081,195
Administration	919,246	935,227	951,608	968,398	985,608
Total Subsequent year Debt service	13,431,532	14,059,814	14,027,661	14,532,636	15,038,706
Total Ford Spending	650,098	1,581,346	1,503,492	1,492,971	1,492,648
Total Expenditures	49,087,399	51,436,951	51,149,090	51,635,203	51,598,156
Financing					
Financing Property Tax Budget	19,656,468	21,256,468	22,756,468	24,256,468	25,756,468
	19,656,468 13,612,090	21,256,468 11,535,710	22,756,468 10,096,918	24,256,468 10,013,808	
Property Tax Budget					25,756,468 9,931,118 936,536
Property Tax Budget Other Revenue	13,612,090	11,535,710	10,096,918	10,013,808	9,931,118
Property Tax Budget Other Revenue Ford Financing - Other Revenue	13,612,090 244,314	11,535,710 1,024,281	10,096,918 946,636	10,013,808 936,895	9,931,118 936,536 15,038,706
Property Tax Budget Other Revenue Ford Financing - Other Revenue Use of Fund Balance - subsequent year	13,612,090 244,314 13,431,532	11,535,710 1,024,281 14,059,814	10,096,918 946,636 14,027,661	10,013,808 936,895 14,532,636	9,931,118 936,536 15,038,706 (64,671
Property Tax Budget Other Revenue Ford Financing - Other Revenue Use of Fund Balance - subsequent year Use of Fund Balance (contribution)	13,612,090 244,314 13,431,532 2,142,995	11,535,710 1,024,281 14,059,814 3,560,678	10,096,918 946,636 14,027,661 3,321,407	10,013,808 936,895 14,532,636 1,895,396	9,931,118 936,536



Ongoing Debt Levy Need

2022	2023	2024	2025	2026	2027	2028	2029	2030	2031
\$1,650	\$1,600	\$1,500	\$1,500	\$1,500	\$1,500	\$1,500	\$1,000	\$1,000	\$500



G.O. Bonds Authorized, Issued, Unissued

Budget Year	Projects Outstanding	Total Authorization	Issued Amount	Unissued Amount
2019	Ford Project – Park Enhancements	5,669,433	3,230,909	2,438,524
2021	Children's Play Area Improvements	190,000	130,000	60,000
2021	Outdoor Court Restoration Program	201,000	-	201,000
2021	Bicycle, Pedestrian and Traffic Safety Program	150,000	-	150,000
2021	Bridge Enhancement Program	200,000	-	200,000
2021	Citywide Stairway Repair and Replacement	80,000	-	80,000
2021	Railroad Crossing Safety Improvements Program	8,000	-	8,000
2021	North End Community Center	3,000,000	1,500,000	1,500,000
2021	Community Proposal Set Aside	500,000	-	500,000