SNOW OPERATIONS 101 January 24, 2024

City of Saint Paul

.....

2022-2023 Snow Season Summary





Snow Operations Summary

SAINT PAUL WINTER OPERATIONS

90.3" of Snow 3rd snowiest winter on record

20 Days

of one-sided parking ban

11,085+ Hours of Snow Emergency plowing

12,600+ Lane Miles

plowed during Snow Emergencies

44 Weather Events

highest precipitation amounts to date

7 Snow Emergencies

one back-to-back event declared

1,200 Tandem Loads removed from city streets

55,000+ Gallons of brine anti-icing initiatives

18,484 Tons of salt applied

108 employees

worked over 16+ hours straight



SAINT PAUL MINNESOTA https://www.stpaul.gov/



Ticketing & Towing Summary


<u>Snow Name</u>	Emergency Dates	Tickets	Tows
ALCOVE	11/29/22 – 12/3/22	2,239	800
BANFIL	12/15/22 – 12/19/22	2,406	830
CAMBRIDGE	12/21/22 – 12/23/22	1,684	403
DUDLEY	1/4/23 – 1/8/23	2,155	430
ENERGY	1/19/23 – 1/23/23	2,389	795
FISK	2/22/23 - 2/27/23	1,624	408
GRACE	2/23/23 - 2/27/23	1,752	687
<u>1-SIDE BAN</u>	3/15/23 - 3/31/23	6,436	638
Totals:		20,685	4,991

State of Minnesota		19. s. s.			
Gitation # 629600046	229	성관 전			
County Name: Ramsey		Sequential	Citations of	<u></u>	
Identification: DL	DVS Web	Photo ID	C FP	C Other	121237
DL Number		MN	CDL	State_	
Name: First Middle Last Suffix					a da balante
				gi wa za	
Address - Street, Apt #					
City			State	Zip	
DOB (mm/dd/yyyy) H	leight	Weight	Eyes	G	lender
Offense. Circle One:	t or Guardian's Nam	e:	1		Same address as Juvenile
	Year State	HOUDA	Style 16+ p		
Date of Offense	1/2020	Time of Offense	1757		
Court appearance required if ch	rty* lecked	Commercial V DOT#	ahicle 🗌 Hazard HPounds ove	ous Materials (weight:	DOT)
Driver Owner	Passenger	Citee	Di Parked	Bo	
Offense Location	286 4081	Circle One:	City/County/Tov St Pau	wnship/Other	
Offense	Charge Description	StatuteOrd 161.03.a	inance	3rd violation	PM)M, GM
Offense C	Charge Description	n Statute/Ord	Inance	3rd violation	PM, M, GM
Offense C	Charge Description	n Statute/Ord	inance	3rd violation	PM, M, GM
Offense C	Charge Description	n Statute/Ord	inance	3rd violation	PM, M, GM
Offense C	Charge Description	n Statute/Ord	inance	Srd violation	PM, M, GM
Offense C	Charge Description	n Statute/Ord	Inance	3rd violation	PM, M, GM
Offense 0	Charge Description	n Statute/Ord	inance	Violation	PM, M, GM
AC Taken - AC:	Test_type:	🗋 Breath 📋 Blo	od 🗌 Urine 🔲 O	Other Substar	ce 🗌 Refused
		<u> </u>	24.0		a ha akula
If this is a payable of an appearance with See the back of this	in 30 days fr	rom the date	the citation	wed or so was iss	ued.
	SEN	Officer No(s	712	Prosecutor	St Paul
Controlling Agency (CAG)	How Issued	Mailed 1	Left at the Scen	Date	Issued



Communications & Engagement Summary

- StPaul.gov/snow (snow webpage) and Interactive Snow Emergency Parking Map are the #1 and #4 most frequented pages on the City's website
 - Nearly 500,000 visits to st.paul.gov/snow
 - 67,000+ visits to stpaul.gov/snowemergencyparkingmap
- 1+ million emails & texts sent to residents (opt in)
- Social Media
 - <u>Public Works Twitter (numbers do not include City Twitter)</u>
 98 posts
 - **179** replies from staff
 - 1,742 interactions
 - <u>City of Saint Paul Facebook (PW & Snow Emergency posts were 67% of</u> total posts from 11/28/22-4/1/23)
 - 132 posts
 697 replies from staff
 895,765 viewed posts
 33,042 interactions (likes, comments, clicks etc.)
- 180+ media inquiries & interviews
 - 2 press conferences with Mayor

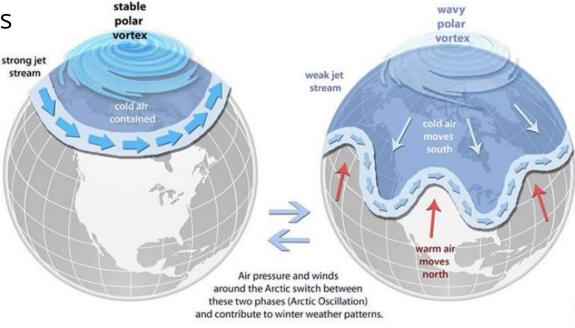




What's Changed?

- Climate change (graphic from NOAA)
- On-street parking needs
- Driving behavior, volumes, and patterns
- Modal shifts in transportation
- Resident service expectations
- External work force dynamics

The Science Behind the Polar Vortex



What are the City's current plowing standards?






Winter Maintenance Service Levels

Arterial Streets (764 lane miles)

- Plowed and treated to bare pavement in drive lanes
- Plow compacted snow in parking lanes
- Plowed and treated during all winter events

Residential Streets (1,186 lane miles)

- Safe and passable
- Plow compacted snow
- Salt high priority areas: hills & curves
- Only plowed during snow emergencies



When do we send plows out and how many?





What is a Winter Event?

Winter Event: Any time Public Works responds to winter weather conditions

- Small: Anti-icing or deicing bridge decks overnight for frost (2-7 trucks)
- Medium: Salting and plowing operations on arterials and problem spots (residential hills, curves, etc.) with 2"-3" of snow (10-30 plows)
- Large: Snow Emergency declared; plow all arterial and residential streets (70-80 plows)
- Average 20-30 Winter Events per winter season

2018-2019:

• 27 Winter Events ; 7 Snow Emergencies

2019-2020:

• 19 Winter Events ; 4 Snow Emergencies

2020-2021:

• 17 Winter Events ; 2 Snow Emergencies

2021-2022:

• 20 Winter Events ; 4 Snow Emergencies

2022-2023:

• 44 Winter Events ; 7 Snow Emergencies (including a back-to-back); 1-sided Parking Ban



What is Public Works responsible for with winter operations?





1,950 lane miles – Saint Paul to Anaheim, CA

- County: 246 lane miles (by reimbursable maintenance agreement)
- State: 122 lane miles (by reimbursable maintenance agreement)
- City (Arterial): 396 lane miles
- City (Residential): 1,186 lane miles

186 Bridge Sidewalks, City Sidewalks, Medians, and Public Stairs

97 Bridges

2,225 alleys (not plowed by City) which is 330 miles

145+ miles of bike lanes and more miles of bike paths and trails

How much does a Snow Emergency cost?





Budget: More than just plowing

PW Winter Operations Budget – plowing, brining, shoveling, pothole patching, garbage/illegal dumping

Winter season spans across 2 budget years

\$400,000 - \$800,000 per snow emergency

Budget 4 snow emergencies per calendar year

- 3 snow emergency January April 2022
- 3 snow emergency November & December 2022
- 4 snow emergencies in January April 2023 (and 1-side parking ban)

Staffing is 365/24/7, but changed for winter – increase nights and weekends

What does winter operations staffing look like?

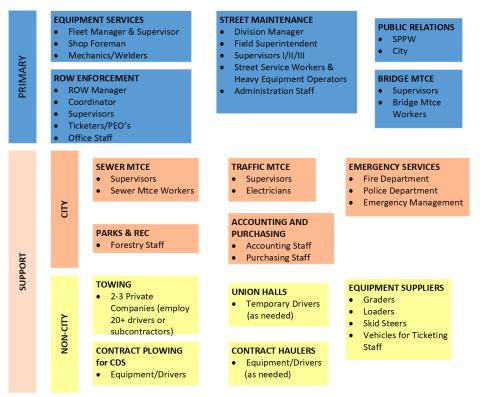




Winter Events Organizational Chart

MAYOR & OFFICE OF THE DIRECTOR

- Mayor & Deputy Mayor
- Director of Public Works
- Operations Manager



When do we declare a Snow Emergency?





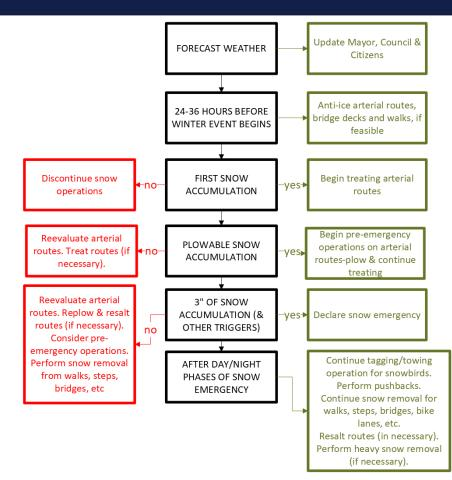
Snow Emergency Declaration

- Snow Emergency Declaration decision based on:
 - Snow accumulation (3" or more)
 - Snow/water ratio
 - Existing road conditions
 - Future weather
 - End of snow event
 - Confer with other cities/SPPS/emergency services departments
- Snow Emergency Declared by 3 p.m., start at 9 p.m.
 - Night phase and day phase (first 20-24 hours)
 - Clean up phase (next 72 hours)
 - Snow Emergencies last 96 hours
- Decision makers:
 - Mayor/Deputy Mayor
 - Public Works Director
 - Public Works Operations Manager
 - Street Maintenance Division Manager
- Communications: notify public (e.g. web, social, email/text); parking rules/compliance

When does a Snow Event become a declared Snow **Emergency? Why do we not do** "back to back" Snow **Emergencies?**



Progression of Operations

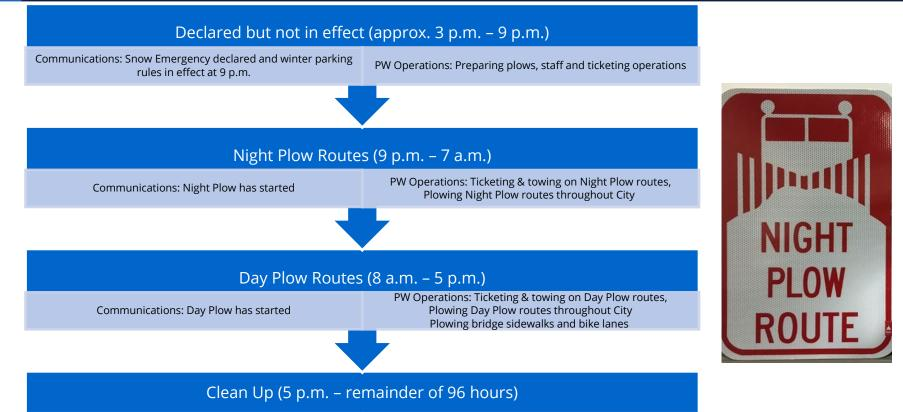


What are the Snow Emergency Phases?





Snow Emergency Phases



Communications: Night & Day plow routes complete, park only where fully plowed to the curb, vehicles can still be ticketed & towed

PW Operations: Ticketing & towing of snowbird vehicles, Clean up of Intersections & Pushbacks where vehicles have moved; clearing medians, bike lanes, steps, crosswalks, and city sidewalks

Do you use salt? Do you salt residential streets?





Anti-Icing & Brine

- Minimizes bonding of ice/snow to road surfaces
- Priority Routes
 - Bridge decks & downtown
 - Arterials by traffic volume
 - Residential hills/curves
- Average 50,000 gallons/event
- Fringe events are difficult rain/sleet/snow
- Salt products less effective at <15F
 - Prewet for activation and sticking in the drive lanes
- Technology is evolving
 - High capacity brine making equipment
 - New brine materials
 - Direct liquid applications used more than in past years



Why do plows not go to pavement/curbs in residential streets? Why did a plow drive by with it's blade up?





Art of City Plowing

72 plow routes for Snow Emergencies (35 Night and 37 Day Routes)	
Start throughout the City; staffing can affect start times of some routes	
Routes are maximized for efficiency	
•Timed to be completed within the phase when fully staffed	
Speed of plows to lift snow	
 Intersections, driveways, sidewalks, and differing boulevard & street widths 	
Arterial vs. residential plowing	
 Residential streets are not plowed to bare pavement Center cuts; pushes snow into parking lanes 	
Avoid urban obstacles	
 Parked cars, trailers; recycling and garbage carts (do not put in street); bump outs; center medians Snow pushed into street causes hazards 	

What are some of the challenges to plowing in Saint Paul?





Urban City Plowing Operational Challenges

- Lack of off-street parking
 - Colleges, apartments
 - Abandoned cars
- Narrow streets
- Sidewalks and sidewalk corners
- Multiple street and alley intersections
- Limited and variable snow storage space in boulevards
- No routing software; paper route lists
- Residents, businesses, private contractors plowing snow into the street
- Steep hills and curves
- Bike lane maintenance
- Equipment limited, older
- Staffing lack of plow operators (CDL) & ticketers
- Bus stop shoveling (Metro Transit, Public Works, Private Property Owners)
- Limited rental equipment availability



Why can't we plow like Roseville or Maplewood?





Comparisons

Minneapolis

- Belly plows on trucks and can go into residential streets more frequently
- More unannounced residential plowing
- More center passes
- Plow alleys (via contractor)
- Complete pass in 36 hours during snow emergencies (20 hours for Saint Paul)
- Use more sand (Saint Paul uses Best Practices of salting at 15F or higher)
- Plows 18 miles of state and county roads (Saint Paul plows 107 miles of state and county roads, which are high priority)
- Staffing can call in municipal garbage and water employees for larger plowing efforts

Suburbs

- Seasonal parking bans
- Wider streets
- Predominantly off-street parking
- Don't have sidewalks on both sides of road
- More public boulevard/right of way (e.g. cities don't have trees or items in boulevard areas)
- More snow storage space
 - Benching
 - Piling snow in cul-de-sacs
- State and county roads not plowed by city

Why don't you ticket and tow more cars?





Ticketing & Towing Operations



- We have parking problems, not plowing problems
 - Lack of off-street availability
 - Low compliance of cars being moved
- Ticketers: Full-time & temporary City employees, SPPD, parking enforcement
 - Need 70 ticketers for Night Routes
 - Need 70 ticketers for Day Routes
 - Follow the exact plow routes; eventually get passed by plows, but continue to ticket
- Tickets: 2,200+ per snow emergency (2022-2023)
- Tow: 700+ per snow emergency (2022-2023)
- Cost:
 - Parking ticket: \$56 (Ramsey County)
 Public Works descalt get any proceeds but pro-
 - Public Works doesn't get any proceeds, but pays the expenses
 - Impound fee: \$226.46 plus \$15 storage a day (Tow company & SPPD)

How do we let people know when we declare a Snow Emergency?

Where can I find information or sign up for email and text alerts?





Communication Tools

- Snow Emergency brochure mailed to 81,000+ residents (July)
 - Translated versions online: Spanish, Hmong, Somali, Oromo, Karen, Burmese, Lao
- stpaul.gov/snow
- 651-266-PLOW (recorded Snow Emergency message)
- Snow Emergency Parking Map
- GovDelivery emails & text alerts opted in 140,000 emails & texts
 - English, Spanish, Hmong, Somali, Oromo (text only)
- Everbridge Resident Connect recorded voice message (new 2024)
 - English only, reaches 168,800 registered residents, businesses, and organizations
- Social media
 - <u>Nextdoor</u> (1 multi-lingual message) 85,000 members
 - <u>Facebook</u> (1 multi-lingual message) 34,000 followers
 - <u>X/Twitter</u> (4 tweets in different languages on PW and City)9,500 & 74,300 followers
 - Instagram (new 2024)
- Paid digital advertising Pioneer Press & All Over Media (weekdays only)
- Media outlets
- City cable channel 18
- TPTs Emergency Response System (multilingual)
- Library and Parks & Rec digital display boards
- All-City employee email
- On street dynamic display boards & LRT stations (new in 2023)





- Share Snow Emergency Info and Resources Often (all year long)!
 - Encourage people to sign up for Snow Emergency alerts and texts <u>stpaul.gov/snow</u> Encourage people to download the Snow Emergency Parking Map – <u>stpaul.gov/snowemergencyparkingmap</u>
 - Share updates and info about the Snow Emergencies through your channels
 - Answer resident questions & inquiries
 - Do not put recycling and garbage carts in the street
- Night & Day Plow Phases
 - Direct residents to 651-266-PLOW (recorded message) or <u>stpaul.gov/snow</u>
 - Use Snow Emergency Parking Map to help residents know when & where to park
- Clean Up Phase
 - General clean up (icy areas, windrows, pushbacks) <u>snowemergency@stpaul.gov</u> (provide detailed location info)
 - Blocked storm drain Sewers 651-266-9850
 - Sidewalks not shoveled DSI 651-266-8989
 - Damage caused by plow Street Maintenance 651-266-9700 or <u>snowemergency@stpaul.gov</u>



How can you help? (Ticketing & Towing)

- During Clean Up Phase Parked/towed car related questions
 - To request ticketing & towing of parked cars
 - Call 651-266-9800 (option 2) with detailed location information & car description
 - Online form activated after night and day plow phases are done (stpaul.gov/snowticketing)
 - After Snow Emergency ends (96 hours) call Police non-emergency at 651-291-1111 with detailed location information & car description
 - To find towed cars
 - Visit <u>stpaul.gov/impound</u> & enter VIN or license plate number
 - Call Cathlin Street (across from State Fair) at 651-502-7480



- Do not put recycling and garbage carts in the street!
- Find out about winter weather collection delays stpaul.gov/wintercollection
- Recycling
 - Call the City at 651-266-6101
 - Visit <u>stpaul.gov/recycle</u>
- Garbage
 - Find garbage hauler <u>stpaul.gov/collectionmap</u>
 - Aspen Waste Systems: 612-884-8008
 - Gene's Disposal Service: 651-426-1224
 - Highland Sanitation: 651-458-0043
 - Republic Services: 651-286-4590
 - Waste Management: 763-784-8349



Other Winter Weather Impacts

Sidewalks – shoveled by property owners, within 24 hours of snowfall

Bus stops/shelters & light rail - MetroTransit

🎽 🛛 Park trails – Parks plows

💻 🛛 Alleys – not plowed by City

Recycling & Garbage – do not put carts in street or snowbanks, shovel out a space for your cart

Bike lanes and dedicated bike paths (e.g. Summit Ave and Pelham St)



Snow Emergency Info & Contacts



www.stpaul.gov/snow



651-266-PLOW (7569) Snow Emergency Status (recorded message)



<u>snowemergency@ci.stpaul.mn.us</u> To report specific locations of icy areas, windrows, pushbacks during the Clean Up Phase



651-266-9800, option 2 Ticket & Towing Office; leave voice mail message



651-266-9700 Street Maintenance; leave voice mail message



Questions?